

SF Sustainable Property Fund Annual Report 2023

21 March 2024



Key Events in 2023



Portfolio quality was improved by targeted sales, the completion of refurbishment projects and successful lettings – 107 properties with a total value of CHF 1.45 billion



Increase in real discount rates led to a moderate decrease in value like-for-like of 2.2% and demonstrates the lasting value of the Swiss residential sector



EBIT margin increased slightly owing to cost reduction measures and increase in rental income Net income per unit dropped due to one-off effects and higher interest costs



Excellent GRESB result with four out of five stars upon first participation



Portfolio Overview

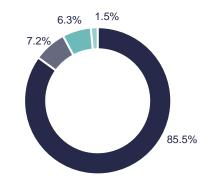
as at 31 December 2023

Market regions



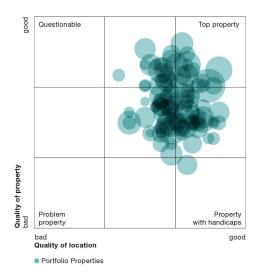
- Measured by market value, more than 60% of the assets are located in the Northwestern Switzerland and Zurich regions
- Portfolio optimisation caused the biggest change in Eastern Switzerland

Types of usage



- Residentia
- Commercial, retail, warehouse, etc.
- Parking spaces
- Office
- The residential share is consistent at more than 85%
- The slight changes are explained by sales of purely residential properties

Quality of property and location



- Wüest Partner assigns the quality of the portfolio's properties and locations 3.6 out of 5.0 points
- Average price per m² of residential space increased from CHF 190 to CHF 195 p.a.

Conclusion

- The high residential share and regional allocation more or less did not change
- The average rent for the residential space in the portfolio rose by CHF 13 per m² since the end of 2019

Transactions

Sales

Property	Sale as at	Market value ¹ in CHF	Sales price in CHF	Difference in CHF	Difference at market value	Gross yield at market value	Gross yield at sales price
Bonaduz GR, Sculmserstrasse 4	30.06.2023	4 635 000	4 400 000	- 235 000	- 5.07%	3.78%	3.99%
St. Gallen SG, Teufenerstrasse 72, Melonenstrasse 9	01.10.2023	3 826 000	3 855 000	166 471	4.35%	4.30%	4.24%
Laufen BL, Schützenweg 5	01.12.2023	5 809 000	7 228 236	1 419 236	24.43%	5.20%	4.18%
Laufen BL, Schützenweg 15	01.12.2023	2 549 000	3 171 764	622 764	24.43%	5.70%	4.58%
Bazenheid SG, Spelterinistrasse 16-28a	13.12.2023	23 420 000	24 950 000	1 530 000	6.53%	5.47%	5.03%
Laufen BL, Grienweg 3/5/7	22.12.2023	5 850 000	4 750 000	- 1 100 000	- 18.80%	4.11%	5.06%
Wetzikon ZH, Ankengasse 7-15	31.12.2023	16 130 000	14 350 000	- 1 780 000	- 11.04%	3.80%	4.12%
Total		62 219 000	62 705 000	486 000	0.78%	4.70%	4.58%

¹ Market value at sale

Portfolio optimisation

- Portfolio adjustment by selling smaller properties and reducing CAPEX at locations with no potential for passing on costs
- These transactions returned a gain on market value of CHF 486 000

Changes in Vacancy Rates 2019 - 2023

Changes in vacancy rates

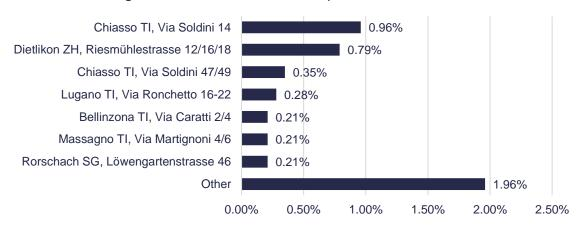
as at end of period



- Vacancy rates were reduced by another 0.2 percentage points compared to year-end 2022
- Like-for-like, the rental income increased by CHF 430 257 or around 0.79%

Property vacancy rates

in relation to target net rental income for the portfolio



- Vacancies in Dietlikon due to bankruptcy of two commercial tenants negotiations with new tenants to be finalised shortly
- Highest vacancy rates per property shortly before their refurbishment or due to difficult market conditions

Trend confirmed, further reduction in vacancy rates expected for coming years

Successful lettings of portfolio properties led to a further reduction in the vacancy rate and an overall like-for-like increase in rental income of CHF 430 257

Investments

Ongoing / earmarked projects	Total in CHF	2023 in CHF	2024 in CHF	2025 in CHF
Olten SO, Neuhardstrasse 9/11	6 700 000	6 700 000	0	0
Lausen BL, Hofmattstrasse 38-48, Furlenstrasse 42	1 140 000	1 140 000	0	0
Ehrendingen AG, Im First 6/10	1 000 000	1 000 000	>	0
Basel BS, Sundgauerstrasse 2, Luzernerring 148	3 220 000	1 870 000	1 350 000	0
Basel BS, Rufacherstrasse 8	2 290 000	1 375 000	915 000	0
Schlieren ZH, Rütistrasse 9/11	6 860 000	230 000	6 630 000	0
Locarno TI, Via Giuseppe Cattori 5	6 450 000	1 080 000	4 995 000	375 000
Basel BS, Dornacherstrasse 270, Laufenstrasse 59	9 400 000	845 000	4 240 000	4 315 000
Pregassona TI, Via Industria 17/17a	27 000 000	0	2 600 000	8 200 000
St. Gallen SG, Brauerstrasse 25	6 800 000	0	2 000 000	4 800 000
Richterswil ZH, Zugerstrasse 28-36	7 900 000	0	0	1 000 000
Total	78 760 000	14 240 000	22 730 000	18 690 000

Projects completed as planned, planning for coming years

- Ehrendingen was completed on schedule in December 2023, while completion for Basel, Rufacherstrasse and Luzernerring is expected in Q1 2024
- Construction work in Locarno started in September 2023, initial letting is planned for Q4 2024
- As planned, the fund will start important renovation projects and new construction projects in Schlieren, Basel Dornacherstrasse, Pregassona and St. Gallen in 2024

Sample Project

Locarno TI, Via Giuseppe Cattori 5

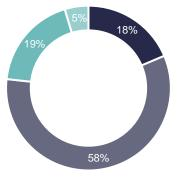
Total refurbishment in direct proximity to lake and Piazza Grande

incl. permit for 25% second-home apartments



Photo before refurbishment

Mix of Apartments



- 1.5-room apts
- 2.5-room apts
- 3.5-room apts
- 4.5-room apts



Rendering after refurbishment

Rentable floor space in m²

2 041

Investment volume in CHF mn

~6.45

New target rent in TCHF

605 (+ 250)

Investment yield in %

~3.90

New market value CHF mn

14.16 (+ 6.5 mn)

Gross yield after conversion in %

~4.30

Sustainability

PV system / heat pump;

- 85% CO₂

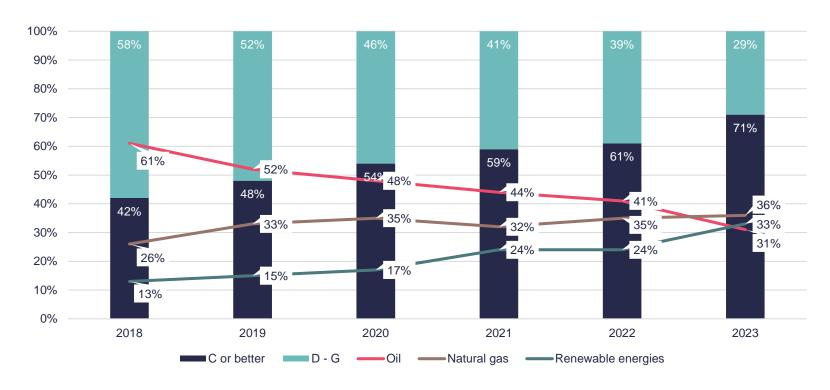
Construction period

2023 - 2024

Sustainability Performance

Heating medium development and GEAK classification

at market value as at 31 December 2023



- Compared to 2022, fossil heating media was reduced by 9 percentage points through refurbishment and targeted replacement of heat carriers
- The share of renewable energies was thus expanded and rose to more than 30% of the portfolio for the first time
- The portfolio's share of strategy-compliant properties (GEAK C or better) increased substantially by 10 percentage points

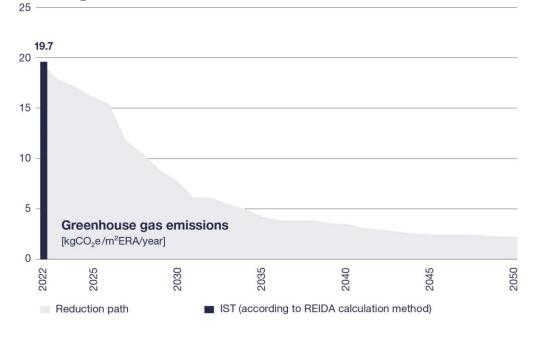
Sustainable progress

- The share of properties with GEAK C or better was continuously expanded over the past years
- In the coming years, this share will be substantially increased again in accordance with the reduction path and the impact investing approach

Sustainability

CO2 Reduction Pathway and GRESB Rating

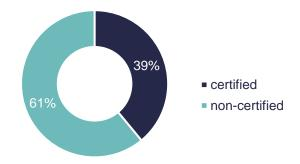
Greenhouse gas emissions: 19.7 kgCO₂-equiv./m²**ERA/year** slightly higher than the Swiss average for residential properties of 17.0 kgCO₂-equiv./m²ERA/year¹



¹ Source: REIDA CO2e-Report, Methodische Grundlagen 2023



Certifications by rentable floor space



Reduction of CO₂ emissions and very successful GRESB result

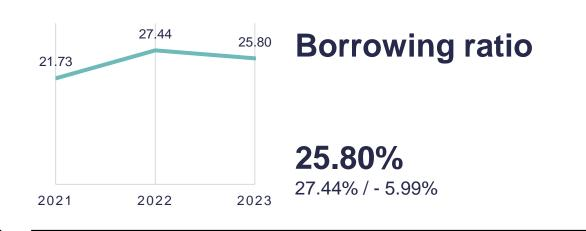
- The portfolio's CO₂ emissions were reduced again year-on-year through the replace of heat carriers
- Very successful first GRESB participation with a result better than the GRESB and peer average

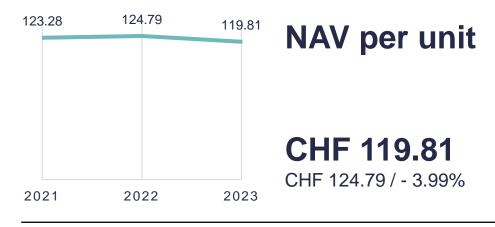


Balance Sheet Key Figures

as at 31 December 2021, 2022 and 2023



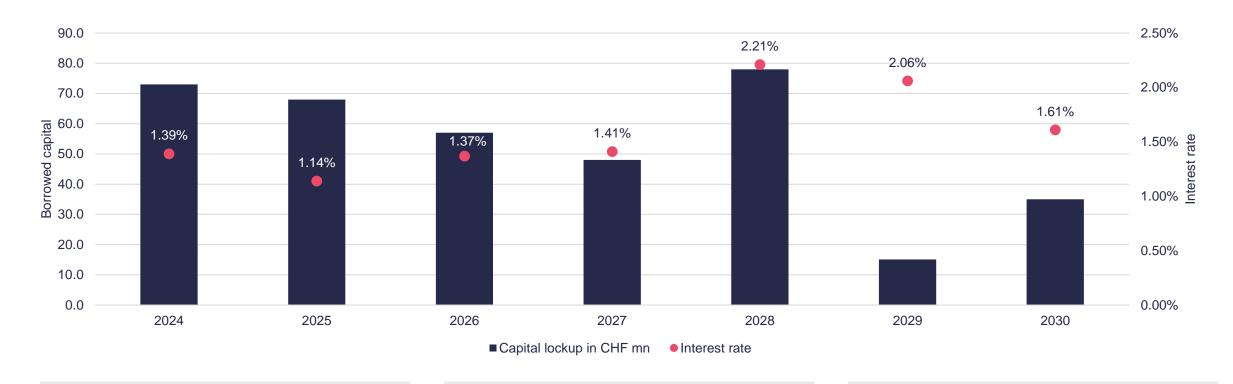






Financing

as at 31 December 2023



Average interest rate for financing 1.28%

Remaining term to maturity

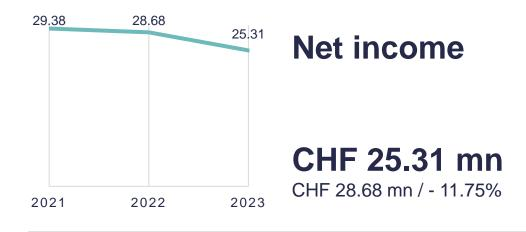
2.5 - 3.5 years

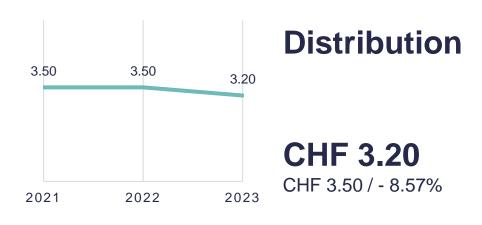
Average remaining term for financing
3.16 years

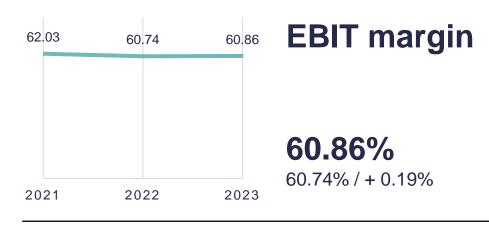
15

Income Statement Key Figures

as at 31 December 2021, 2022 and 2023



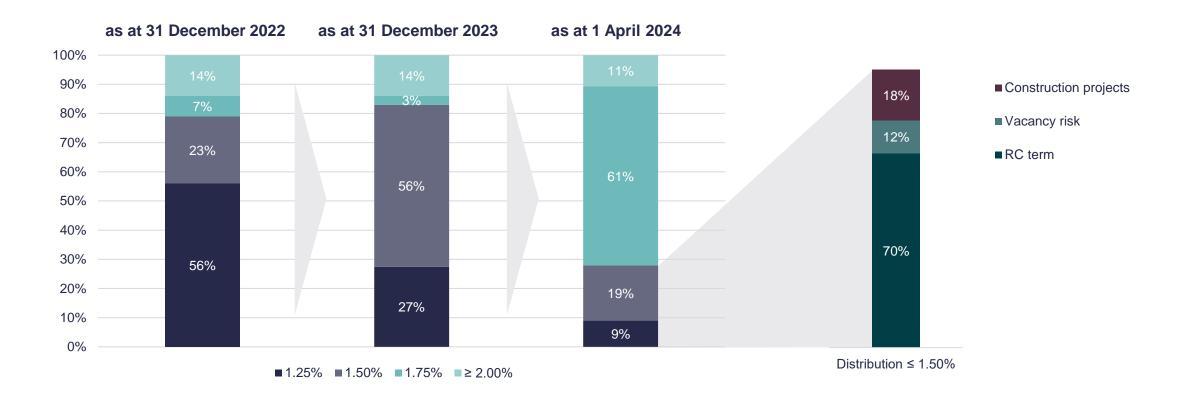






Reference Interest Rates

Changes in Reference Interest Rate Distribution



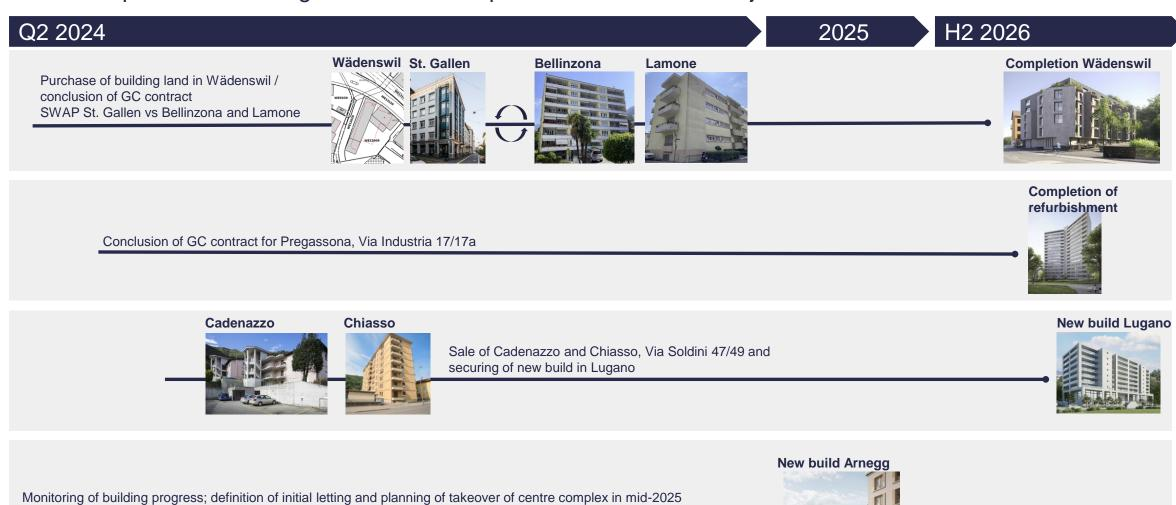
Reference interest rate adjustment was implemented successfully

- The rental adjustments triggered by the reference interest rate, cost increases and inflation were successfully implemented for both waves
- Total additional income of approximately CHF 2.5 million p.a. is expected from 1 April 2024
- From the 28% of contracts with reference interest rates of less than 1.75%, we expect an additional CHF 350 000 p.a.



Outlook

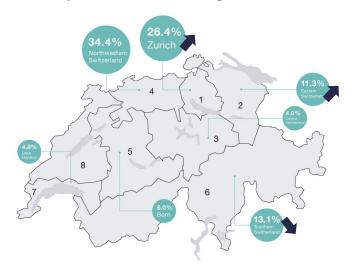
Portfolio Optimisation through SWAP and Acquisition of new Build Projects



Outlook

Effects on Portfolio until End-2026

Development of Market Regions



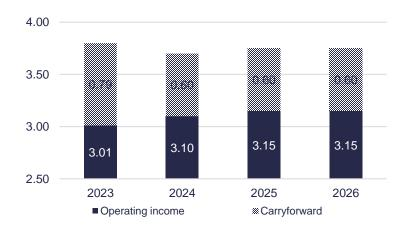
- The planned transactions will increase the share of the Zurich and Eastern Switzerland regions and reduce the share of Ticino
- The other regions are stable, but further growth is also planned for Western Switzerland

Vacancies



- The planned transactions and ongoing refurbishments will substantially reduce the portfolio's vacancy rate once again
- The impact investing strategy, however, means that there will continue to be fluctuations in construction activities in the future

Earning Power per Unit incl. Carryforward



- Improvement of operating income through portfolio optimisation and reduction of management fee by 5 basis points from 2024
- Reduction of the management fee by 5 basis points from 2024
- The retained earnings will allow extraordinary distributions in the coming years

Conclusion

- The planned transactions will further optimise the portfolio and the regional distribution and substantially reduce the vacancy rate
- Cost efficiency will be improved by increasing the income and reducing the costs, and will ensure stable earning power in the coming years

Key Take-aways



The sales and refurbishment activities further **improved** the **portfolio quality** while lettings of portfolio properties **reduced the vacancy rates** once again

The planned transactions and renovations will further optimise the portfolio and strengthen the future income base



Rental income increased by 2.4% (CHF + 1.4 million), which is + CHF 430 000 (0.79%) on a like-for-like basis

A moderate decrease in value like-for-like of - 2.2%, sales for around CHF 62 million and the distribution for 2022 result in a **NAV per unit** of **CHF 119.81** as at the reporting date

The increase in **financing costs impacted** the **result** in spite of the successful implementation of the **reference rate adjustment Carryforwards** earmarked for distribution and **realised capital gains combined with cost reductions stabilised the result**



Sustainability was improved at the portfolio level by the completion of refurbishment projects and selected replacement of heat carriers – GEAK C and better is above 70% for the first time; CO₂ emissions were reduced once again

Very successful first GRESB assessment with four out of five stars





Portfolio Key Figures

Portfolio key figures	31 Dec. 2023	31 Dec. 2022	31 Dec. 2021	31 Dec. 2020
Number of properties	107	114	108	94
Market value in CHF	1 450 063 000	1 544 375 000	1 404 604 000	1 160 791 000
Number of units	8 416 494	8 416 494	8 416 494	7 104 834
Gross yield	3.87%	3.69%	3.83%	4.09%
Real discount rate	2.75%	2.66%	2.79%	2.99%
Nominal discount rate	4.04%	3.69%	3.30%	3.51%
Vacancy rate for reporting period	5.67%	5.90%	6.85%	7.69%
Vacancy rate as at reporting date	4.97%	5.17%	5.92%	6.89%

Increase in real discount rates, slight devaluation and vacancy rate reduction

- Real discount rates rose by 9 basis points year-on-year slight devaluation like-for-like of 2.2%
- Given the inflationary environment, nominal discount rates rose by 35 basis points
- Vacancy rate was reduced again throughout the reporting year as well as at the reporting date

Financials

Key Figures

Balance sheet		31 Dec. 2023	31 Dec. 2022	Δ
Market value of properties	CHF	1 450 063 000	1 544 375 000	- 94 312 000
Total fund assets	CHF	1 469 835 767	1 567 633 611	- 97 797 844
Borrowing ratio	%	25.80	27.44	- 1.64
Net fund assets	CHF	1 008 402 386	1 050 288 500	- 41 886 114
NAV per unit	CHF	119.81	124.79	- 4.98
Stock market price	CHF	123.50	125.90	- 2.40
Premium/discount	%	3.08	0.89	2.19
Income statement		31 Dec. 2023	31 Dec. 2022	Δ
Rental income	CHF	52 974 069	52 543 812	430 257
Rent default rate	%	7.89	6.58	1.31
Maintenance ratio	%	8.70	8.88	- 0.18
Operating cost ratio	%	10.66	10.85	- 0.19
EBIT margin	%	60.86	60.74	0.12
Mortgage interest	CHF	- 5 320 116	- 1 747 110	- 3 573 006
Net income	CHF	25 312 818	28 681 565	- 3 368 747
Realised capital gains and losses	CHF	4 428 786	- 5 186 555	9 615 341
Unrealised capital gains and losses	CHF	- 42 169 989	18 623 789	- 60 793 778
Total profit	CHF	- 12 428 385	42 118 799	- 54 547 184
TER (GAV)	%	0.77	0.78	- 0.01
Investment yield	%	- 1.22	4.18	- 5.40

(1/7)

Bonaduz GR, Sculmserstrasse 4

Residential Property, GEAK B

Rentable floor space 757 m²

Number of units 8 apartments, 13 PS

Year of construction 2008

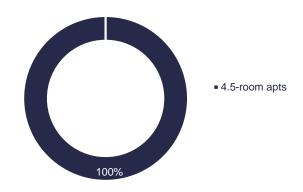
Sale as at 30 June 2023

Gross yield on sales price 3.99%

Market value CHF 4 635 000

Sales price CHF 4 400 000

Rental Income









St. Gallen SG, Teufenerstrasse 72, Melonenstrasse 9

Residential Property, GEAK C

Rentable floor space 1 083 m²

Number of units 14 apartments, 1 commercial, 1 shop, 1 office

Year of construction 1920

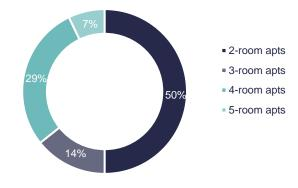
Sale as at 1 October 2023

Gross yield on sales price 5.31%

Market value CHF 3 826 000

Sales price CHF 3 855 000

Mix of Apartments









(3/7)

Laufen BL, Schützenweg 5

Residential Property, GEAK D

Rentable floor space 1 398 m²

Number of units 30 apartments

Year of construction 1965

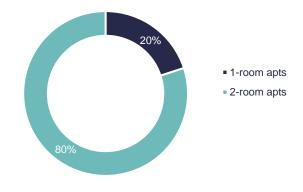
Sale as at 1 December 2023

Gross yield on sales price 4.56%

Market value CHF 5 809 000

Sales price CHF 7 228 236

Mix of Apartments









(4/7)

Laufen BL, Schützenweg 15

Residential Property, GEAK D

Rentable floor space 726 m²

Number of units 12 apartments

Year of construction 1980

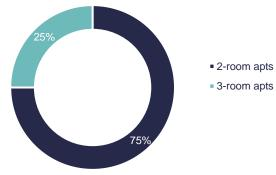
Sale as at 1 December 2023

Gross yield on sales price 4.87%

Market value CHF 2 549 000

Sales price CHF 3 171 764

Mix of Apartments











(5/7)

Bazenheid SG, Spelterinistrasse 16 - 28a

Residential Property, GEAK D

Rentable floor space 7 724 m²

Number of units 99 apartments, 79 PS

Year of construction 1969, 1971

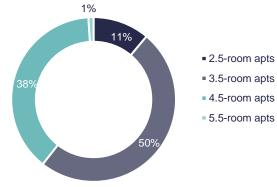
Sale as at 13 December 2023

Gross yield on sales price 6.14%

Market value CHF 23 420 000

Sales price CHF 24 950 000

Mix of Apartments









(6/7)

Laufen BL, Grienweg 3/5/7

Residential Property, GEAK E

Rentable floor space 1 579 m²

Number of units 18 apartments, 10 PS

Year of construction 1974

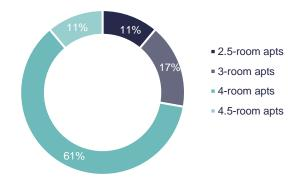
Sale as at 22 December 2023

Gross yield on sales price 6.07%

Market value CHF 5 850 000

Sales price CHF 4 750 000

Mix of Apartments









(7/7)

Wetzikon ZH, Ankengasse 7 - 15

Residential Property, GEAK F

Rentable floor space 2 354 m²

Number of units 42 apartments, 32 PS

Year of construction 1960

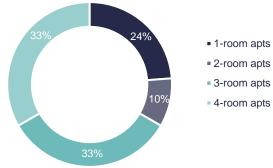
Sale as at 31 December 2023

Gross yield on sales price 4.90%

Market value CHF 16 130 000

Sales price CHF 14 350 000

Mix of Apartments











Ongoing Construction Projects

Locarno TI, Via Giuseppe Cattori 5

(1/3)

Energy-related and Value-preserving Refurbishment

Rentable floor space

Number of units

Start / end of construction

Investment volume

Market value before / after investment

Gross yield before / after investment

Market rent residential before / after investment

Heating medium / GEAK

2 388 m²

43 apartments, 1 office, 1 retail space

Q3 2023 / Q3 2024

CHF 6 450 000

CHF 8 692 000 / CHF 14 690 610

5.18% / 3.89%

CHF 180/m² p.a. / CHF 250/m² p.a.

Natural gas (at present), heat pump

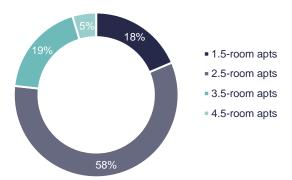
in future / GEAK B/C







Mix of Apartments



Ongoing Construction Projects

Basel BS, Luzernerring 148

(2/3)

Energy-related and Value-preserving Refurbishment

Rentable floor space

Number of units

Start / end of construction

Investment volume

Market value before / after investment *

Gross yield before / after investment

Market rent residential before / after investment

Heating medium / GEAK

870 m²

17 apartments

Q2 2023 / Q4 2023

CHF 3 220 000

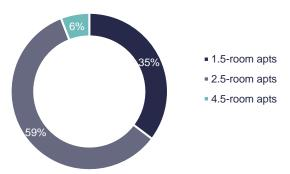
CHF 10 250 000 / CHF 14 890 000

3.40% / 2.96%

CHF 121/m² p.a. / CHF 270/m² p.a.

district heating / at least GEAK C

Mix of Apartments







^{*} Market value for Sundgauerstrasse 2 and Luzernerring 148

Ongoing Construction Projects

Basel BS, Rufacherstrasse 8

Energy-related and Value-preserving Refurbishment

Rentable floor space

Number of units

Start / end of construction

Investment volume

Market value before / after investment

Gross yield before / after investment

Market rent residential before / after investment

Heating medium / GEAK

1 184 m²

10 apartments, one each B/G/L, 2 PS

Q2 2023 / Q4 2023

CHF 2 290 000

CHF 5 718 000 / CHF 8 166 000

3.93% / 3.26%

CHF 218/m² p.a. / CHF 264/m² p.a.

District heating / at least GEAK C







35

(3/3)





Completed Construction Projects

Olten SO, Neuhardstrasse 9/11

(1/2)

Energy-related and Value-preserving Refurbishment

Rentable floor space

Number of units

Start / end of construction

Investment volume

Market value before / after investment

Gross yield before / after investment

Market rent residential before / after investment

Heating medium / GEAK

2 624 m²

39 apartments, 4 retail, 1 storage

Q3 2022 / Q2 2023

CHF 6 700 000

CHF 8 692 000 / CHF 17 670 000

5.19% / 3.21%

CHF 177/m² p.a. / CHF 244/m² p.a.

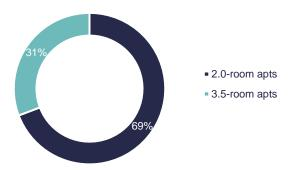
Natural gas (at present), GEAK B











Completed Construction Projects

Ehrendingen AG, Im First 6+10

(2/2)

Energy-related refurbishment

Rentable floor space

Number of units

Start / end of construction

Investment volume

Market value before / after investment

Gross yield before / after investment

Market rent residential before / after investment

Heating medium / GEAK,

2 030 m²

18 apartments

Q3 2023 / Q4 2023

CHF 1 000 000

CHF 9 350 000 / CHF 10 100 000

3.93% / 3.99%

CHF 179/m² p.a. / CHF 190/m² p.a.

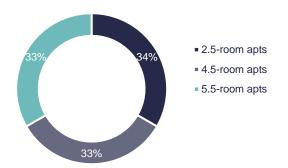
Oil (existing MEG), GEAK C







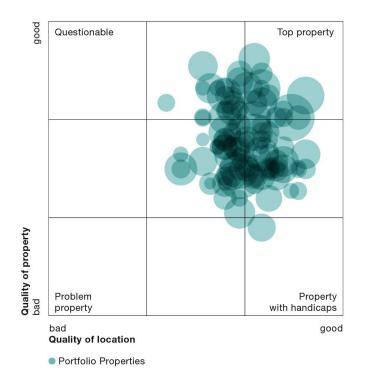
Mix of Apartments



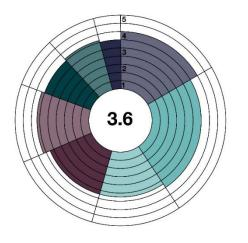
Quality of Property and Location

as at 31 December 2023

Market Matrix



Quality Profile



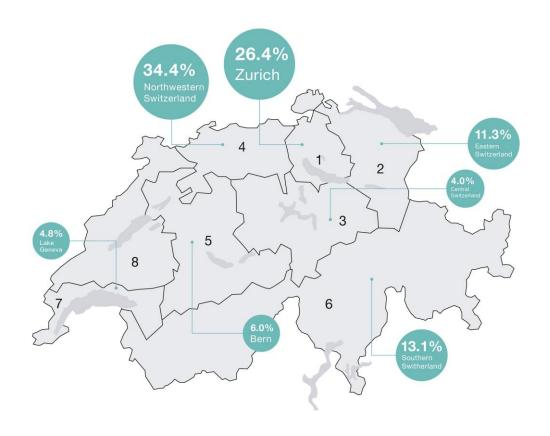
Overall Rating	Rating 3.6
Location	3.7
Macro location	4.0
Micro location	3.5
Property	3.4
Use	3.3
Standard	3.3
Condition	3.8
Investment	3.6
Lettability	3.5
Saleability	3.7
Yield risk	3.5

Note: 1 = worst rating, 5 = best rating

Distribution by Market Region

as at 31 December 2023

Region	Market value in CHF	Market value in %
Zurich	383 377 000	26.4
Eastern Switzerland	163 745 000	11.3
Central Switzerland	57 962 000	4.0
Northwestern Switzerland	499 408 000	34.4
Bern	86 998 000	6.0
Southern Switzerland	189 635 000	13.1
Lake Geneva	68 938 000	4.8
Total	1 450 063 000	100.0



Changes in Net Asset Value

as at 31 December 2023



- Cumulative distributions totalled CHF 42.05 per unit as at 31 December 2023
- The NAV is CHF 119.81 per unit
- Distribution payout from 2023 operating result is CHF 3.20 per unit

Direct Real Estate Switzerland

Real Estate Funds

	SF Sustainable Property Fund	SF Retail Properties Fund	SF Commercial Properties Fund
AuM as at 31.12.2023	CHF 1 469.8 mn	CHF 904.1 mn	CHF 310.1 mn
Investment focus	The fund invests in real estate and real estate projects in the whole of Switzerland. The real estate fund mainly focuses on residential use. The real estate fund systematically and step-by-step optimises properties in line with defined sustainability criteria (ESG) during the period of ownership. With the objective being to reach the Federal Council's climate objectives for 2030 and 2050 (net zero by 2050 at the latest), the focus falls mainly on environmental criteria (E), in particular on the improvement of energy efficiency and the reduction of greenhouse gas emissions.	The fund invests in a diversified real estate portfolio of properties with retail surface. These include the ancillary rooms and associated parking facilities required for the operation. Besides retail surface, these properties can also contain industrial space, offices or apartments. The criteria taken into account for investments are upside potential, tenant creditworthiness, quality of construction and building fabric. In the long term, the fund aims to achieve the Federal Council's climate targets for 2030 and 2050 by implementing the climate-alignment sustainability approach.	The fund invests primarily in a diversified real estate portfolio of commercial properties throughout Switzerland with a focus on logistics, storage, commercial and industrial spaces, and manufacturing. In addition to excellent transport connections, the potential for value appreciation and tenant creditworthiness are key investment criteria. In the long term, the fund aims to achieve the Federal Council's climate targets for 2030 and 2050 by implementing the climate-alignment sustainability approach.
Gross yield at portfolio level as at 31.12.2023	3.87%	5.48%	6.31%
Launch	27 December 2010	6 August 2015	13 December 2016
Bloomberg code	SFPF SW	SFR SW	SFC SW
Listing	SIX Swiss Exchange 17 November 2014	SIX Swiss Exchange 3 October 2017	SIX Swiss Exchange 24 November 2017
Securities number / ISIN	12 079 125 / CH0120791253	28 508 745 / CH0285087455	34 479 969 / CH0344799694

Address



Swiss Finance & Property Funds Ltd

Seefeldstrasse 275

CH-8008 Zurich

T +41 43 344 61 31

info@sfp.ch

www.sfp.ch

Disclaimer

The information in this document is confidential and may not be disclosed in or outside Switzerland to any other person without prior approval of Swiss Finance & Property Ltd and/or its affiliates. This document does not constitute an issue and/or an issue prospectus pursuant to Art 35 et seq. of the Financial Services Act (FinSA) as well as Art 27 et seqg of the Swiss Listing Rules of SIX Swiss Exchange, the Key Information Document (KID) according to the Swiss Federal Act on Collective Investment Schemes or a financial research according to the Directives on the Independence of Financial Research of the Swiss Banking Association. The solely binding documents for an investment decision are available from Swiss Finance & Property Ltd and/or its affiliates. This document is a product of Swiss Finance & Property Ltd and/or its affiliated companies. The information and data contained in this document have been obtained from sources believed to be reliable. Swiss Finance & Property Ltd and/or its affiliates do not guarantee, represent or warrant, expressly or impliedly, that the information and data in this document are accurate, complete or up to date. All expressions of opinion are subject to change without notice by Swiss Finance & Property Ltd and/or its affiliates Swiss Finance & Property Ltd and/or its affiliates accept no liability, including any liability for incidental or consequential damages, arising out of information and data contained in this document and/or the use of this document. Any proposed terms in this document are indicative only and remain subject to a separate contract. Nothing in this document shall constitute or form part of any legal agreement, or any offer to sell or the solicitation of any offer to buy any securities or other financial instruments or to engage in any transaction Investments in securities or other financial instruments should only be undertaken following a thorough study of the relevant prospectuses, regulations, the basic legal information that these regulations contain and other relevant documents. Investments in securities or other financial instruments can involve significant risks and the value of securities or other financial instruments may rise or fall. No assurance can be given that the investment objective of any investment will be achieved or that substantial losses will not be suffered. Past performance does not guarantee or indicate current or future performance or earnings. The performance shown does not take account of any commissions and costs charged when subscribing and redeeming shares or interests in securities or other financial instruments Swiss Finance & Property Ltd and/or its affiliates do not provide legal, accounting or tax advice. Investors in securities or other financial instruments are advised to engage legal, tax and accounting professionals prior to entering into any investments, transactions or other actions mentioned in this document Swiss Finance & Property Ltd and/or its affiliates may from time to time have positions in, and buy or sell, securities and for other financial instruments identical or related to those mentioned in this document and may possess or have access to non-public information relating to matters referred to in this document which Swiss Finance & Property Ltd and/or its affiliates do not intend to disclose. No person shall be treated as a client of Swiss Finance & Property Ltd and/or its affiliates, or be entitled to the protections afforded to clients of Swiss Finance & Property Ltd and/or its affiliates, solely by virtue of having received this document. Neither this document nor any copy thereof may be sent to or taken into the United States or distributed in the United States or to any US persons or to any other state or territory where such distribution is contradictory to local law or regulation. Any eventual legal relationship resulting from the use of this document is governed by Swiss law, regulations and rules including but not limited to the Swiss Financial Market Supervisory FINMA guidelines. The place of jurisdiction is Zurich, Switzerland.

© Copyright 2003 - 2024, Swiss Finance & Property Ltd and/or its affiliates. All rights reserved.