

SFP AST Swiss Real Estate

NAV CHF 1 172.53

Description

SFP AST Swiss Real Estate is an investment group of the SFP Investment Foundation that invests directly in Swiss real estate. The aim is to continually build up a portfolio that is diversified by usage and region. The investment strategy envisages a portfolio split of at least 40% residential and at least 40% commercial usage. At least 70% is invested in existing real estate and a maximum of 30% in construction projects and project development. The regional split allows for a portfolio that is broadly diversified throughout Switzerland. The focus here is on Zurich, Basel, Bern and St. Gallen as well as Western and Central Switzerland.

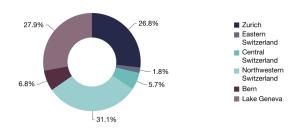
Key Facts

Investment group	SFP AST Swiss Real Estate		
Asset manager	Swiss Finance & Property Funds Ltd		
Audit firm	PricewaterhouseCoopers AG		
Custodian bank	Banque Cantonale Vaudoise		
Reference currency	CHF		
Benchmark	KGAST Immo-Index Mixed		
Launch date	14 December 2018		
Securities/ISIN number	43753274 / CH0437532747		
Bloomberg code	SFPCHRE SW		
Management fee	0.35% p.a. of total assets		

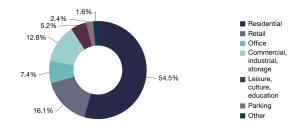
Portfolio Key Figures (as at 31 March 2024)

	units	
Number of properties	number	39
Market value of real estate	CHF	717 447 100
Gross yield	%	3.75

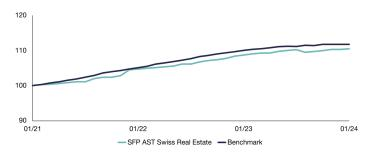
Market Value by Region (as at 31 March 2024)



Type of Usage (as at 31 March 2024)



Performance (reset on base 100, as at end of previous month)



Cumulative Performance (in %, as at end of previous month)

	YTD	1 mt	3 mts	1 year	3 years	5 years	Since Inception
Investment group	0.68%	0.45%	0.61%	1.77%	10.78%	19.21%	19.85%
Benchmark	0.39%	0.22%	0.40%	1.93%	12.12%	22.88%	23.69%

Ratios on return and performance	Unit	31 Dec. 2023	31 Dec. 2022
Investment yield	%	1.72	3.73
Operating profit margin	%	69.21	65.65
Return on equity	%	1.61	3.18
Return on invested capital (ROIC)	%	1.49	2.72
Distribution yield	%	2.41	2.39
Payout ratio	%	92.40	92.03
Ratios on the balance sheet	Unit	31 Dec. 2023	31 Dec. 2022

Ratios on the balance sheet	Unit	31 Dec. 2023	31 Dec. 2022
Market value of properties	CHF	674 422 000	536 044 000
Gross asset value	CHF	684 000 436	562 082 980
Net assets	CHF	599 467 708	524 308 216
Borrowing ratio	%	11.11	5.44

Ratios on the income statement	Unit	31 Dec. 2023	31 Dec. 2022
Rental income	CHF	23 091 765	15 885 811
Rent default rate	%	0.97	1.98
Net income	CHF	15 633 378	13 630 777
TER _{REF} (GAV)	%	0.54	0.57
TER _{REF} (NAV)	%	0.64	0.71

Ratios on the units	Unit	31 Dec. 2023	31 Dec. 2022
Net asset value	CHF	1 161.98	1 170.35
Units at end of reporting period	pc.	515 900	447 995

Historical performance data is no guarantee of future returns. The investment group's returns and the values of the units may increase or decrease and cannot be guaranteed. When redeeming units, the investor may get back less assets than he originally invested. The key figures for the past financial year are still unaudited.

SFP AST Swiss Real Estate Page 1/2



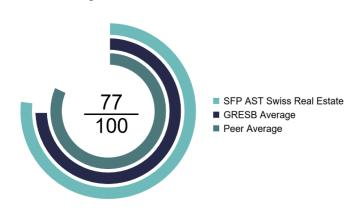
SFP AST Swiss Real Estate

NAV CHF 1 172.53

Sustainability

The long-term objective of the investment group is to achieve the Federal Council's climate targets for 2030 and 2050 by implementing the climate-alignment sustainability approach. It received 3 out of 5 stars in the GRESB rating for the year 2022. Further information on sustainability can be found at www.sfp.ch/en/products/sfp-ast-swiss-real-estate.

GRESB Rating



GRESB Rating Standing Investment	3 out of 5
GRESB Score Standing Investment	77 out of 100
GRESB Average	75 out of 100
GRESB Peer Average	82 out of 100

GRESB Portfolio Summary



Source: GRESB

All intellectual property rights to this data belong exclusively to GRESB B.V. All rights reserved. GRESB B.V. has no liability to any person (including a natural person, corporate or unincorporated body) for any losses, damages, costs, expenses or other liabilities suffered as a result of any use of or reliance on any of the information which may be attributed to it.

GRESB ESG Breakdown







Source: GRESB

Head Client Relationship Management & Marketing

Dr. Patrick Sege | Seefeldstrasse 275 | 8008 Zurich | sege@sfp.ch | +41 43 344 74 78 | www.sfp.ch

Disclaimer

This document is intended for use solely by the person to whom it is conveyed on a confidential basis. By accepting and retaining this material and the information therein, which is intended for marketing purposes, the recipients confirm and agree to uphold the confidentiality of this document. The recipient is not authorised to transmit this document to third parties. This material may not be duplicated or copied, in whole or in part, for any purpose without the written prior consent of Swiss Finance & Property Funds Ltd and Swiss Finance & Property Ltd. This document constitutes neither an offer nor a recommendation to buy or sell securities or financial instruments and should not be interpreted as investment advice or any other type of decision-making tool or suggestion with regard to legal, tax-related or other matters. Neither the present document nor copies thereof may be sent, taken or distributed to the United States of America, or given to US persons (within the meaning of Regulation S of the US Securities Act of 1933 in its current valid version). Past performance is neither a guarantee nor an indicator of current or future performance or returns. The performance does not take into account any commissions and costs for issue or redemption of fund units. The prospectus, the Key Information Document (KID) as well as the annual and semi-annual reports can be obtained free of charge from Swiss Finance & Property Funds Ltd.

SFP AST Swiss Real Estate Page 2/2